

Djembé Joan Gaspar

Djembé Joan Gaspar marset

The Djembé collection is designed for repetition, creating musical compositions of light. A bell-shaped ceiling fixture with an exposed interior, Djembé is available in a numerous sizes and bright, airy colors that can be used individually or

combined to create a brilliant statement piece. The pendant version is notable for its intense visual impact, combining beauty and strength as it projects large amounts of indirect light.





Djembé C42.13

Code Finish
A681-312 White (Ral 1013)
A681-313 Grey (Ral 7022)
A681-314 Red (Ral 3011)
A681-315 Sky Blue (PANTONE 7542C)

Dimmable: Yes Integrated dimmer: No

Dimming protocols: Dual dimming driver

Phase cut (ELV) or 0-10V Dimming

Materials

Shade: Bi-injected rotary moulded polyethylene (stone texture on the outer part and smooth satin white on the inner part of the fixture)
Diffuser: Aluminum

Dry locations only

Ceiling mount only

LED included





Electrical
Dual dimming
ELV: 120VAC 50-60Hz 19W
0-10V: 120-277VAC 50-60Hz 19W

Luminaire: 846lm CCT: 2700K CRI: 90





Djembé Joan Gaspar marset

Djembé C42.21

Code A681-316 Finish White (Ral 1013)

A681-317 A681-318

Grey (Ral 7022) Red (Ral 3011)

A681-319 Sky Blue (PANTONE 7542C)

Dimmable: Yes Integrated dimmer: No

Dimming protocols: Dual dimming driver

Phase cut (ELV) or 0-10V Dimming

Shade: Bi-injected rotary moulded polyethylene (stone texture on the outer part and smooth satin whiteon the inner part of the fixture) Diffuser: Aluminum

Dry locations only

Ceiling mount only

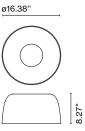
LED included





Electrical Dual dimming ELV: 120VAC 50-60Hz 19W 0-10V: 120-277VAC 50-60Hz 19W

Luminaire: 955lm CCT: 2700K CRI: 90



Djembé C42.28

Code

A681-320

A681-321 A681-322 A681-323

Dimmable: Yes Integrated dimmer: No

Dimming protocols: Dual dimming driver

Phase cut (ELV) or 0-10V Dimming

Sky Blue (PANTONE 7542C)

Shade: Bi-injected rotary moulded polyethylene (stone texture on the outer part and smooth satin whiteon the inner part of the fixture) Diffuser: Aluminum

Finish

White (Ral 1013)

Grey (Ral 7022)

Red (Ral 3011)

Dry locations only

Ceiling mount only

LED included

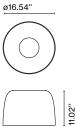




Electrical **Dual dimming**

ELV: 120VAC 50-60Hz 19W 0-10V: 120-277VAC 50-60Hz 19W

Luminaire: 925lm CCT: 2700 CRI: 90



Djembé C65.23

Code

A681-324

A681-325 A681-326

White (Ral 1013) Grey (Ral 7022) Red (Ral 3011)

Finish

A681-327 Sky Blue (PANTONE 7542C)

Dimmable: Yes Integrated dimmer: No

Dimming protocols: Dual dimming driver Phase cut (ELV) or 0-10V

Materials

Shade: Bi-injected rotary moulded polyethylene (stone texture on the outer part and smooth satin white on the inner part of the fixture) Diffuser: Aluminum

Dry locations only

Ceiling mount only

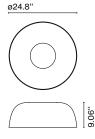
LED included





Electrical **Dual dimming** ELV: 120VAC 50-60Hz 26W 0-10V: 120-277VAC 50-60Hz 26W

Luminaire: 1843lm CCT: 2700K CRI: 90



Djembé Joan Gaspar marset

Djembé C65.35

Code A681-328 A681-329 A681-330 Finish White (Ral 1013) Grey (Ral 7022) Red (Ral 3011)

A681-331 Sky Blue (PANTONE 7542C)

Dimmable: Yes Integrated dimmer: No

Dimming protocols: Dual Dimming Driver Dual ELV +0-10V Dimming

Materials

Shade: Bi-injected rotary moulded polyethylene (stone texture on the outer part and smooth satin white on the inner part of the fixture) Diffuser: Aluminum

Dry locations only

Ceiling mount only

LED included





Djembé C65.45

Code Finish A681-332 White (Ral 1013) A681-333 Grey (Ral 7022) A681-334 Red (Ral 3011) A681-335

Dimmable: Yes

Dimming protocols: Dual Dimming Driver Dual ELV +0-10V Dimming

Materials

Shade: Bi-injected rotary moulded polyethylene (stone texture on the outer part and smooth satin white on the inner part of the fixture)

Dry locations only

Ceiling mount only

LED included

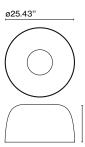




Electrical Dual dimming

ELV: 120VAC 50-60Hz 26W 0-10V: 120-277VAC 50-60Hz 26W

Luminaire: 1845lm CCT: 2700K CRI: 90



Sky Blue (PANTONE 7542C)

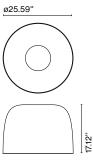
Integrated dimmer: No

Diffuser: Aluminum



Electrical **Dual dimming** ELV: 120VAC 50-60Hz 26W 0-10V: 120-277VAC 50-60Hz 26W

Luminaire: 1770lm CCT: 2700K CRI: 90



Djembé C100.38

Code Finish A681-514 White (Ral 1013) A681-515 Grey (Ral 7022) A681-516 Red (Ral 3011) A681-517 Sky Blue (PANTONE 7542C)

Dimmable: Yes Integrated dimmer: No

Dimming protocols: Dual Dimming Driver Dual ELV +0-10V Dimming

Materials

Shade: Bi-injected rotary moulded polyethylene (stone texture on the outer part and smooth satin white on the inner part of the fixture) Diffuser: Aluminum

Dry locations only

Ceiling mount only


LED included





Electrical Dual dimming ELV: 120VAC 50-60Hz 42W 0-10V: 120-277VAC 50-60Hz 42W

Luminaire: 2519lm CCT: 2700K CRI: 90



Djembé Joan Gaspar marset

Accessory C2 Djembé 42

Code

Finish

A681-424

Black (RAL 9005)

Materials

Structure: Painted iron



Accessory C3 Djembé 42

Code

Finish

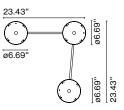
A681-425

Black (RAL 9005)

Materials

Structure: Painted iron





ø6.69"

ø6.69"

ø6.69"

23.43"

ø6.69"

32.48"

Accessory C2 Djembé 65

Code

Finish

A681-426

● Black (RAL 9005)

Materials

Structure: Painted iron



Accessory C3 Djembé 65

Code

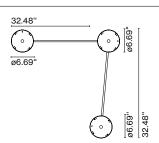
Finish

A681-427 ■ Black (RAL 9005)

Materials

Structure: Painted iron





▲ WARNING. California Proposition 65 Warning for California Consumers. This product can expose you to chemicals including wood dust and lead which are known to the State of California to cause cancer or birth defects or other reproductive harm. For more information go to www.P65Warnings.ca.gov

marsetusa@marset.com www.marset.com

Photometric data file (LDT or IES) 2D, 3D, Photometric Data Assembly instructions

